Social Research Design

10. Operationalization

Preview

- Review Chapter 5 assignments
- Measurement Options
 - Range of variation, variations between extremes
 - Review levels of measurement
 - Single and multiple indicators
 - Guidelines for asking questions
 - Review units, variables, attributes
- Operationalization Drill
- Preview Chapter 6 assignments

Review Workbook Assignments


• Range = 0 to 80

• 1 of you has 80

• 7 in the 70s

13 in 50s and60s

Q harra A



Remember:



Range of variation

- ABANY: Yes, No
- POLVIEWS: Extremely liberal to extremely conservative
- PARTYID: Strong
 Democrat to Strong
 Republican (and Other Party)
- ATTEND: Never to "more



Variations between extremes

AGE (every year)

Could give categories:


Under 21

21-35

36-50

51-65

65 and older




Review levels of measurement



- Nominal
- Ordinal
- Interval
- Ratio

Single or multiple indicators

Indexes and scales next time



Guidelines for asking questions

- Questions and statements
- Open-ended and closed-ended questions
- Make items clear
- Avoid double-barreled questions
- Respondents must be competent
- Questions should be relevant
- Short items are best
- Avoid negative items

A real blood itams and tames


Operationalization Drill:

- Specify
- variables,
- attributes
- and units of
- analysis



Do girls get better grades than guys?

- Variables
- Attributes
- Unit of analysis
- Okay to use g.p.a.?



courses?

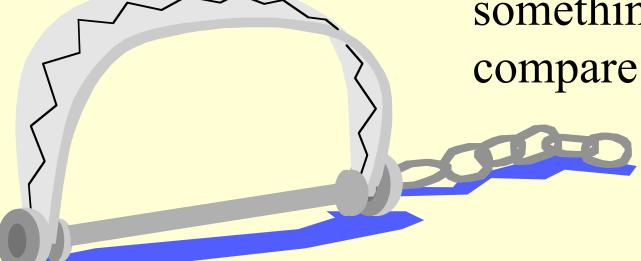


- Variables
- Attributes
- Unit of analysis
- What is "hard"?
- Handling crosslisted courses

Are Chapman courses difficult?

Can't answer that

 You need something to compare it with



Who earns most: doctors or dentists?



- Variables
- Attributes
- Unit of analysis
- Note ambiguity of "doctor"
- Specify income: gross, net, annual, etc.

Are business school students more prejudiced than sociology students?



- Variables
- Attributes
- Unit of analysis
- Majors? Minors?Taking courses?
- What kind of prejudice?

harder than sociology students?



- Variables
- Attributes
- Unit of analysis


Are Catholics more religious than Protestants?



- Variables
- Attributes
- Unit of analysis
- Can only do this for very specific indicators
 - e.g., church attendance, beliefs, prayer

Are Kussian popular songs more romantic than American ones?

- Variables
- Attributes
- Unit of analysis
- BTW: how would you tell if a song is romantic?



Do democracies have a higher standard of living than nondemocracies?

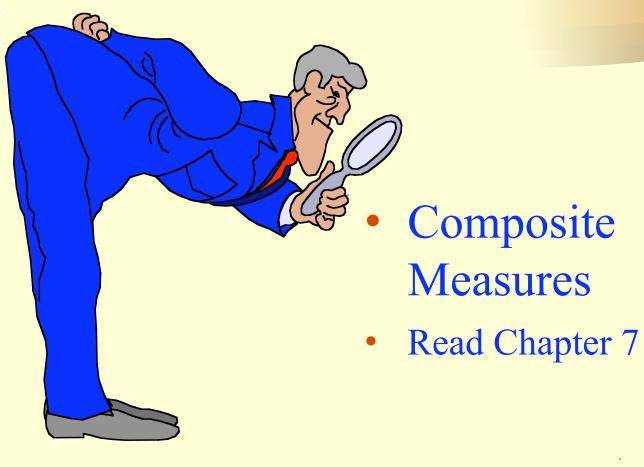


- Variables
- Attributes
- Unit of analysis

Preview Ch 6 Workbook Assignments

- 6.2 Semantic differential
 - Start with a variable; then some dimensions
 - Be sure to review structure of semantic differential
 - Show how each response might be scored in a composite measure

Next Time



02/11/2003

Total = 30 slides